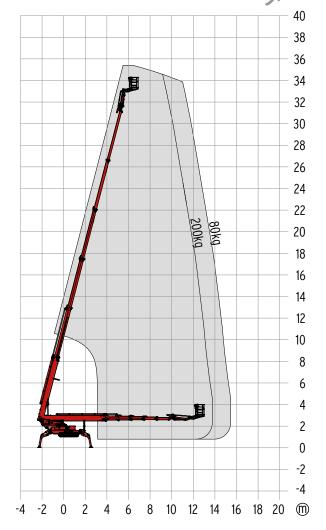
# Technical data





## **PERFORMANCE**

Working height, max.	35,50 m
Platform height, max.	33,50 m
Horizontal outreach, max. (200 kg)	13,90 m
Horizontal outreach, max. (80 kg)	15,60 m
Platform capacitiy, max.	200 kg
Jib, movable	180 °
Platform, rotatable	180 °
Turntable rotation, max.	450 °
To be jacked up on ground slope of	16,7 ° / 30,0 %
Track drive, height- and width-adjustable	22 / 17 cm
Gradeability, max.	16,7 ° / 30,0 %
Slope angle, max.	16,7 ° / 30,0 %
Travel speed, max.	3,0 km/h
MEASUREMENTS*	
Platform (height) (A)	1,10 m
Platform (length) <b>(B)</b>	1,20 m
Platform (width) <b>(C)</b>	0,80 m
Length <b>(D)</b>	8,18 m
Length without platform <b>(E)</b>	8,18 m
Height <b>(F)</b>	1,98 m
Width, min. <b>(G)</b>	1,58 m
Ground clearance, max. <b>(H)</b>	0,27 m
Track (length x width) <b>(l)</b>	1,92 x 0,25 m
Outrigger footprint both side wide (length) (J)	5,30 m
Outrigger footprint both side wide (width) <b>(K)</b>	4,75 m
Outrigger footprint one side narrow (length) <b>(L)</b>	6,64 m
Outrigger footprint one side narrow (width) <b>(M)</b>	3,95 m
Outrigger footprint both sides narrow (width) <b>(N)</b>	-
Outrigger plate (length x width)	0,31 m x 0,22 m
WEIGHT*	
Total weight	4900 kg
Live load in travelling position	3,75 kN/m <sup>2</sup>
Live load in working position	2,4 kN/m²

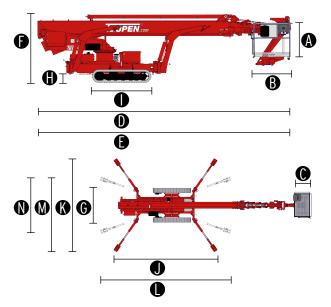


# Point load per outrigger plate, max. POWER SOURCES

Standard power sources:

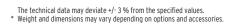
Electric motor	(230 V, 12,9 A, 2,2 kW)
Combustion engine (Diesel)	Kubota D902 (16,1 kW / 21,6 hp)
Optional power source:	
Battery drive	80 V
Fuel tank capacity (Diesel engine)	40,0 l
POWER SUPPLY	
Electric current, max.	230 V / 16 A

35,00 kN



## **STANDARDS**

2006/42/EG-Machinery directive (Harmonised standard EN280:2001 + A2:2009); 2004/108/EG (EMV) 2000/14/EG (Noise emmission directibve)



# Equipment





#### **CHASSIS**

- Powerful track drive with hydraulic braking system
- Precise manoeuvring via sensitive remote control
- White, non-marking rubber tracks with specially arranged profile for optimal
- Hydraulically height- and width-adjustable crawler track drive

#### STABILISATION

- Electrohydraulic stabilisation with automatic levelling and ground pressure sensor system
- Variable outrigger system with one side narrow setup option

#### **BOOM SYSTEM**

- Boom system made of steel/aluminium boom tubes
- All functions available via radio remote control
- Stepless, electrical proportional control system with intuitive operation
- Robust, lockable control panel
- Parallel guided platform with electro hydraulic levelling
- 180° platform rotation for additional flexibility
- Turntable rotation via high-performance slewing ring and hydraulic motor
- Platform changing system
- Coming home function automatic return of the boom into transport position

#### **POWER SOURCE**

- Electric motor (230 V, 12,9 A, 2,2 kW)
- Diesel engine Kubota D902 (16,1 kW / 21,6 hp)
- Start-stop device for combustion engine in the platform

### PRODUCTIVITY, SAFETY, QUALITY

- Hydraulic emergency lowering via hand pump
- Power socket in the platform (110 V / 16 A)
- Detachable platform, attachment points for safety harnesses and tool tray
- Drive operation without platform possible
- Lockable storage box
- Protected, internal power track for platform control
- Hydraulic system filled with biodegradable hydraulic oil
- High-quality paint in RAL 3020 (red)
  - Hydraulic cylinders in RAL 9006 (grey)
- Unlockable check valves located directly on hydraulic cylinders
- Hydraulic system protected by pressure relief valves
- Hydraulic tank, emergency control, connecting cables and hoses are mounted protected

Trademarks of Teupen GmbH in the United States of America and many other countries. © 2018 TEUPEN Maschinenbau GmbH.

- Hour meter
- Fuzzy control technology

#### OPTIONS\*

- Battery drive 80 V including charging device
- Extended electric drive
  - Optimal adjustment of the electric pump to various operation modes
- Custom paintwork, one colour, according to RAL scheme
  - (except metallic coatings, signal- or special colours)
- Custom paintwork, two colours, according to RAL scheme
  - (except metallic coatings, signal- or special colours)

#### ACCESSORIES\*

- Safety harness
- Track mat (2000 x 800 x 15 mm)
- 4 sliding pads (850 x 340 x 75 mm)
- 2 protective track covers made of high-quality polypropylene fabric
- 4 covers, piston rod (outrigger)
- Tree package, including
  - Cover (control box, turntable)
  - Cover (telescopic cylinder hydraulic connection)
  - 4 covers, piston rod (outrigger)
- Height cut-off for boom system, 2 set points
- Platform ladder monitoring system with boom function cut-off
- Platform including platform support (900 x 800 mm)
- Hydraulic emergency lowering via electric pump
  - This option can not be combined with battery drive
- TOP level 1

#### **SUBFRAME**

- Subframe for truck Mercedes Atego (10,0 t)
  - Net weight subframe (450 kg)
- Subframe for truck Mercedes Atego (12,0 t)
  - Net weight subframe (460 kg)

#### CONTACT

Product specifications are subject to change without notice or obligation, Photographs and drawings in this document are for illustrative purposes only. Refer to the appropriate Operator's Manual for

TEUPEN Maschinenbau GmbH

Marie-Curie-Str.13 Phone +49 2562 8161-0 48599 Gronau +49 2562 8161-888 Fax Germany E-mail mail@teupen.com

\* Weight and dimensions may vary depending on options and accessories.

instructions on the proper use of this equipment. Failure to follow the appropriate Operator's Manual when using our equipment or to otherwise act irresponsibly may result in serious injury or death. The only warranty applicable to our equipment is the standard written warranty applicable to the particular product and sale and we make no other warranty, expressed or implied. Products and services listed may be trademarks, service marks or trade-names of TEUPEN Maschinenbau GmbH and/or its subsidiaries in the U.S.A. and many other countries. "TEUPEN", "Access redefined" and "LEO Series" are registered

