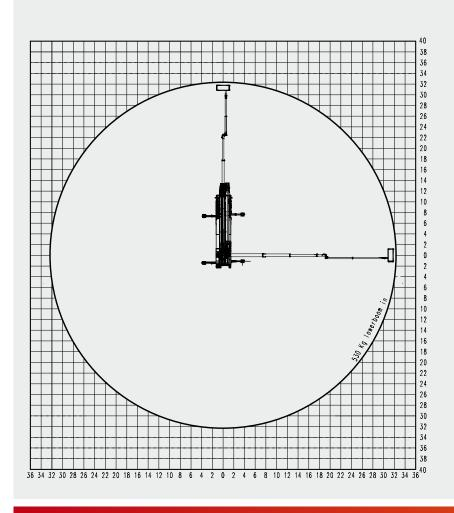


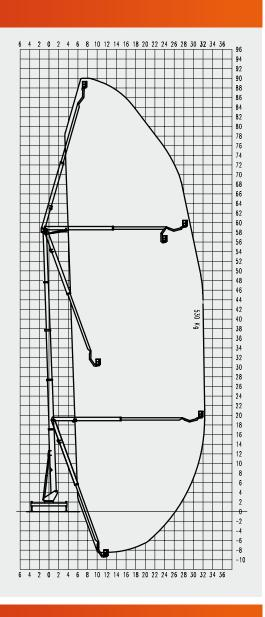
NEW OUTREACH IN NEW HEIGHTS. THE MOST STATE-OF-THE-ART TECHNOLOGY OFFERED BY THE GLOBAL MARKET.



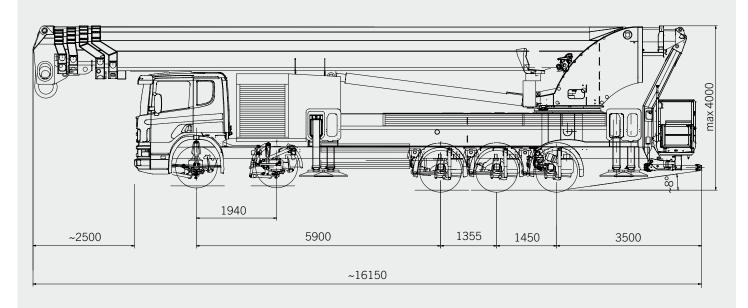
P 900 Top Class

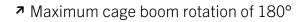
OUTREACH





DIMENSIONS








- → Maximum basket load up to 700 kg
- → Maximum vertical range up to 90 m
- ▶ The latest technology combined with a snappy design
- ▶ Easy, user-friendly handling and operator comfort
- **↗** Top-class equipment
- → Total weight below 48 t with sufficient loading capacity
- Equipped for long periods of use
- **尽** Cost-effective

| TECHNICAL SPECIFICATIONS | |
|--------------------------------------------------------------|---------------------------------------------|
| Max. working height | 90 m |
| Max. basket floor height | 88 m |
| Max. horizontal range of standard basket | 32.3 m |
| Boom system | |
| Hydraulic jib boom, working range | 180° |
| Hydraulic upper boom, working range | 162° |
| Workman basket | |
| Standard basket: Telescopic basket (WxLxH) | 2.15/3.45 x 0.95 x 1.15 m |
| Slewing range of basket | 2 x 84° |
| Nominal load in telescopic workman basket | 530 kg |
| Nominal load in heavy-duty basket (optional) | 700 kg |
| Stabilizers | |
| Function and type of stabilizers | fully variable hydraulic H-type stabilizers |
| Max. stabilizer spread - both sides horizontally extended | 8 m |
| Carrier vehicle and installation | |
| GVW class | 48000 kg |
| Length in transport position | 16.15 m |
| Height in transport position | 4.0 m |
| Slope angle | 8° |

| STANDARD EQUIPMENT |
|--------------------------------------------------------------------------|
| Large storage compartment with lighting for tools and materials |
| Secondary control at the turntable |
| Illumination of the jacking area |
| Graphic colour display in the operating panels |
| Multiple emergency lowering systems from the basket and base |
| Collision protection for workman basket and jib boom (attachment device) |
| Emergency drive via electrical pump |
| Automatic stabilizer and levelling systems |

LIFETIME EXCELLENCE

THE RESULT IS PALFINGER ACCESS PLATFORMS FEATURING THE MOST STATE-OF-THE-ART HEIGHT TECHNOLOGY THAT ACHIEVE ABSOLUTE PEAK PERFORMANCES, EVEN WHEN CONFRONTED WITH THE MOST DIFFICULT OF JOBS IN PRACTICE. DEVELOPED FOR THE GLOBAL MARKET, DESIGNED FOR THE FUTURE.



For further information please visit: www.palfinger.com/thebrand